#### FY 22 Update & Measuring Our Progress

Presentation for Wake County Commission - Arts & Culture Committee

September 2021

Charles Phaneuf, President

**United Arts Council** 



### Today's agenda

- Update on FY 22 programs & budget
- Trends in arts & culture locally & nationally
- First draft of performance measures for FY 23 & beyond








### United Arts FY 22 Programs & Updates

- Progress on United Arts' EDI work
- School programs updates
- Public art workshop & other work with municipalities
- FY 22 Budget update



#### **DEI & Why with Tru Access**







# Diversity in Arts Leadership

## CON EQUITY.

The Americans for the Arts Diversity in Arts Leadership internship program (DIAL) has impacted nearly 300 students nationally in its 28-year history.

The Diversity in Arts Leadership internship invests in college students from backgrounds underrepresented in the arts field to become future arts leaders.

Americans for the Arts matches interns with cultural organizations and mentors for an invigorating summer of professional and personal growth.



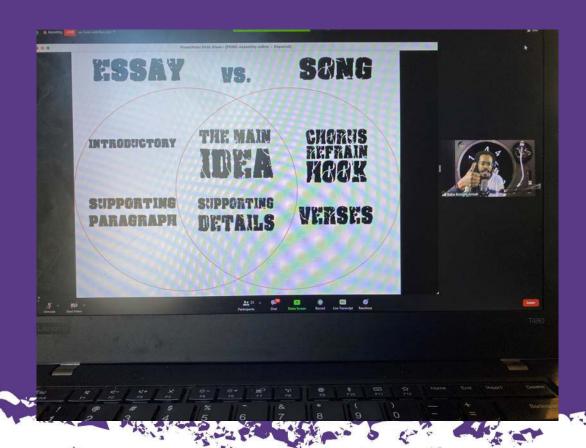
The generosity of many partners makes the Diversity in Arts Leadership (DIAL) internship program possible. We extend special thanks to the following donors for their support in 2020: Con Edison Kutya Major Foundation | Mertz Cilmore Foundation | Laurie M. Tisch Illumination Fund

Applications for internships and arts organizations for the 2021 summer season can be found here: www.AmericansForTheArts.org/DIAL





#### **Artists in Schools**







#### Wheels on the Bus Fund



Wake County public elementary schools can apply for funds to cover the cost of transportation for an entire grade level for field trips to area arts and cultural destinations.











#### Zebulon Artist Mixer







#### **Public Art Workshop**

October 25, 9a-12p

#### Goals

- Inform participants about general landscape of public art practice
- Inform participants about the general components of public art planning
- Learn from participants what their goals, needs, priorities are for advancing public art in their communities





#### FY 21-22 Budget Overview

- FY 20 contract: \$511,000
- FY 21 contract: \$453,000 (11% decrease)
- FY 22 contract: \$471,120 (4% increase)
- UAC's FY 20 budget: \$1,498,874 (Wake Co funding 34%)
- UAC's FY 21 budget: \$1,317,644 (Wake Co funding 34%)
- UAC's FY 22 budget: \$1,561,790 (Wake Co funding 30%)
- UAC per capita funding from local government \$.41, compared to...
  - Mecklenburg \$4.75
  - Guilford \$.10
  - Forsyth \$.93
  - Cumberland \$5.72
  - Durham \$2.33

FY 22 UAC Budget	Wake County Funding	
	\$471,120	
\$391,237	\$100,520	
\$15,000	\$4,000	*Increase due to single audit requirement
\$100,000	\$100,000	
\$6,000	\$6,000	
\$350,000	\$200,000	
\$22,000	\$22,000	
\$1,500	\$1,500	
\$15,000	\$15,000	
\$2,100	\$2,100	
\$40,000	\$10,000	
\$10,000	\$5,000	
\$3,000	\$3,000	
\$2,000	\$2,000	
\$957,837	\$471,120	
\$1,56°	1,790	
	\$391,237 \$15,000 \$100,000 \$6,000 \$350,000 \$22,000 \$1,500 \$15,000 \$2,100 \$40,000 \$10,000 \$3,000 \$2,000 \$957,837	\$391,237 \$100,520 \$15,000 \$4,000 \$100,000 \$100,000 \$6,000 \$6,000 \$350,000 \$200,000 \$22,000 \$22,000 \$1,500 \$1,500 \$15,000 \$15,000 \$2,100 \$2,100 \$40,000 \$10,000 \$3,000 \$3,000 \$2,000 \$2,000



# Trends in arts & culture locally & nationally

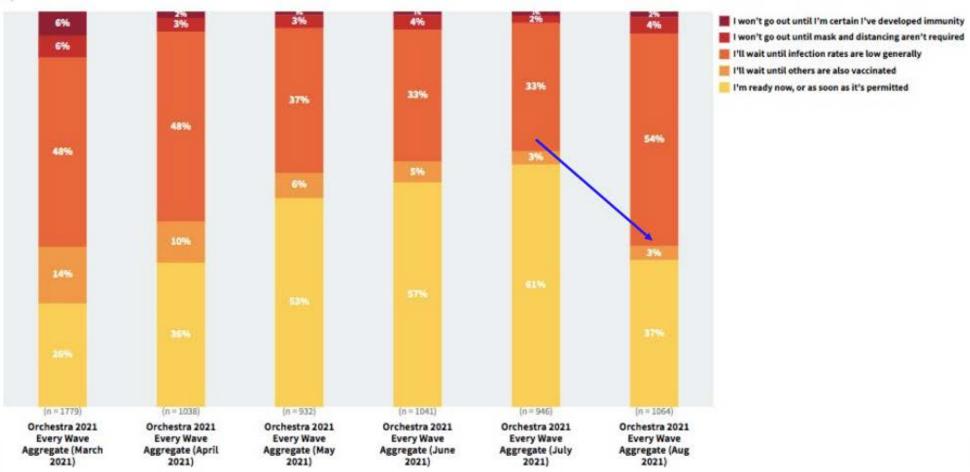
**SVOG Awards by State** 

or or in a by otate										
State	Total \$ Grants Awarded	Total # Grants Awarded	State	Total \$ Grants Awarded	Total # Grants Awarded	State	Total \$ Grants Awarded	Total # Grants Awarded		
AK	10,822,531	40	IL	397,544,143	463	NE	58,790,614	83		
AL	50,092,260	98	IN	102,407,485	163	NH	27,781,886	57		
AR	42,630,975	69	KS	61,465,970	104	NJ	151,207,232	242		
AZ	198,644,439	186	KY	68,424,106	111	NM	46,171,761	88		
CA	1,385,912,834	1714	LA	128,513,857	159	NV	169,112,282	202		
СО	172,728,110	267	MA	259,802,115	307	NY	1,483,117,897	1362		
СТ	102,406,942	141	MD	158,213,548	158	ОН	267,823,948	368		
DC	52,032,322	73	ME	48,196,220	88	OK	61,558,367	101		
DE	18,751,097	34	MI	243,729,838	271	OR	141,974,470	245		
FL	609,185,917	672	MN	200,872,690	244	PA	279,362,719	410		
GA	169,418,940	285	MO	171,200,120	218	PR	60,801,339	63		
GU	13,109,438	12	MS	15,385,837	45	RI	26,608,719	50		
HI	112,470,713	77	MT	14,409,445	58	SC	55,031,705	112		
IA	56,167,998	126	NC	190,597,840	310	SD	12,205,367	36		
ID	37,602,287	55	ND	19,135,358	31	As of Midday 20 September 2021				

## When will vaccinated folks be ready to go out again? In a dramatic turnaround for August, 54% now say they're waiting for conditions to improve (source: Nat'l Orchestra Cohort)

Vaccinated: Now that you've been vaccinated, which statement best reflects how you feel about going out to cultural events?

(Asked of respondents who indicated that they've been vaccinated. Bear in mind that those with access to vaccines for the first few waves are the respondents with the highest risk. Also on protocol 4.)



















Mark your calendars!

Big Night In For the Arts 2 March 10, 2022

## Thank you!